

PRODUCT SPECIFICATION

GS-950 ELECTRIC MASTHEAD ANCHOR LIGHT





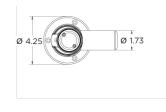


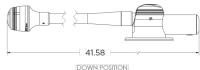


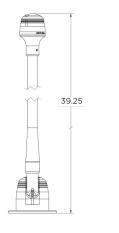
Complete your electric-mount arsenal with the new Grand Slam 950 Masthead Anchor Light With the simple push of a button, boaters can safely adjust the position of their Masthead Anchor Light from the comfort of the helm. Ideal for powered vessels 39' and under (12-meters and under), the GS-950 is certified for USCG-required 3 nautical miles. The GS-950 is a fully electric unit with hidden wires inside the hardtop. This mount easily installs to the surface of the hardtop and fits all top thicknesses. The GS-950 lights run on 12 volts and consists of four 3-watt LED Cree chips driven by two Mean Well drivers.

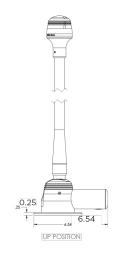
GS-950 FEATURES & BENEFITS

- · Machined / Anodized aluminum body with a Lightbrushed finish
- Certified for USCG-required 3-nm
- Includes tube, light and 6" lead of 20-gauge wire from the base
- 12-volt DC power supply for light function
- Threaded shaft for consistent lift and descent
- Brass bearings for smooth operation
- Features breakaway pin for manual operation
- Mounts to all hardtops
- Reliable long-life LEDs
- 6-Watt Stern Light and 12-watt Anchor
- Low-draw, 0.6 amps per light
- Low-voltage 12-24VDC
- Pairs with Backing Plate (BP-0850AEY), which is sold
- Pairs with 6° Wedge Plate (WP-850-950), which is sold separately











WARNING:

This product can expose you to chemicals including Lead, which is known to the State of California to cause cancer, birth defects or other reproductive harm. For more information go to ww.P65Warnings.ca.gov.





